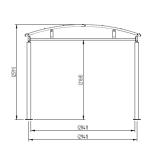
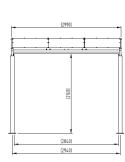



## Bolton Shelter Galvanised Steel Frame Open - PETG Sheet









The Bolton shelter is a free-standing, open sided shelter designed for on site assembly, constructed from galvanised mild steel. Complete with a 4mm UV stabilised PETG clear sheet curved roof.

Width of 3m, with lengths from 1m-5m, extension bays can be added to achieve the desired shelter length.

Bolt down as standard.



Cycle
Trolley

Sport & Spectators

☐ Waiting/Passenger
✓ Walkway/Canopy

Pay & Display/E.V

**Bolton Shelter 5m extension bay** 

Smoking/Vaping

Bin Store Youth



Part Number	<u>Description</u>	Weight (kg)
138 200 551	Bolton Shelter 1m	182kg
138 200 552	Bolton Shelter 2m	232kg
138 200 550	Bolton Shelter 3m	282kg
138 200 553	Bolton Shelter 4m	332kg
138 200 554	Bolton Shelter 5m	382kg
138 200 556	Bolton Shelter 1m extension bay	
138 200 557	Bolton Shelter 2m extension bay	
138 200 555	Bolton Shelter 3m extension bay	
138 200 558	Bolton Shelter 4m extension bay	

## **Product details**

138 200 559

- Height 2168mm clearance, 2591mm overall
- Width 3147mm overall
- Length 1m, 2m, 3m, 4m, 5m and extensions

- Square flange plate 200mm x 200mm x 8mm
- · Each flange plate requires 4 bolts
- 4mm UV stabilised PETG clear sheet panels

## Installation & use

This product is guaranteed for 12 months (if installed and used correctly)

Each shelter leg requires bolting down to a suitable concrete surface, using expanding anchor bolts

The area surrounding the installation must be flat and level with no nearby surface irregularities or gradient changes

On-site assembly requires construction skill



www.autopa.co.uk +44 (0)1788 550556

AUTOPA Limited Cottage Leap, Rugby, Warwickshire CV21 3XP





## Bolton Shelter Galvanised Steel Frame Open - PETG Sheet











3 x 5 138 200 554



www.autopa.co.uk +44 (0)1788 550556

AUTOPA Limited Cottage Leap, Rugby, Warwickshire CV21 3XP

