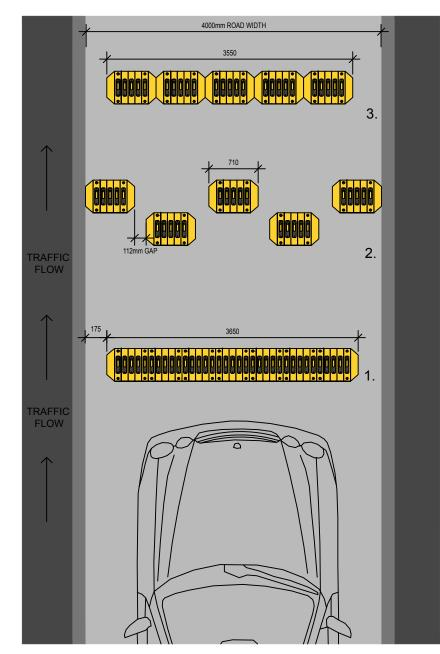
## **DIRECTIONAL FLOW PLATE**

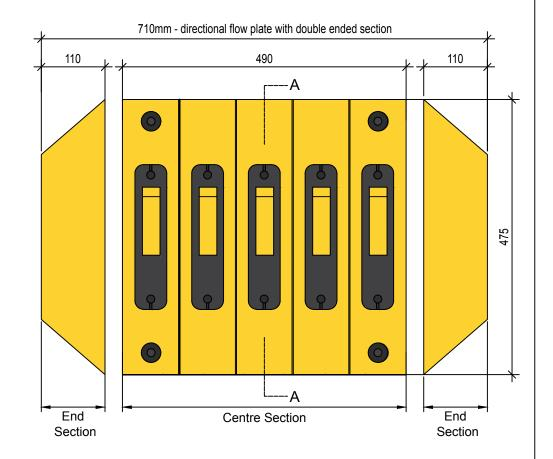
## FLOW PLATE CONFIGURATIONS




Plan view of road

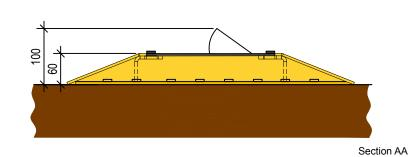
Refer to dimensions

- Highly visible flow plate with red reflective studs
- Dual function acting as a flow plate but also as a speed ramp
- · Easily maintained as each cartridge can be simply removed
- Magnetically sprung so works for years unlike other similar products
- Easy to install surface mounted
- 4 no fixing holes per plate





Red reflective cats eyes -



End Section Centre Section End Section

Elevation

Plan

Start Traffic Ltd			DIRECTIONAL FLOW PLATE	
Drawn by:	FS	Drawing no:	Revision:	
Date:	18.09.2017	NMFP 04	1	